FIT Hon Teng Limited 鴻騰六零八八精密科技股份有限公司 1Q22 Results Announcement 二零二二年第一季業績發佈會

FIT belkin wemo PHYN

Disclaimer

- The information in this presentation is intended solely for informational purposes and does not constitute a recommendation regarding the securities of FIT Hon Teng Limited (the "Company". incorporated in the Cayman Islands with limited liability under the name Foxconn Interconnect Technology Limited and carrying on business in Hong Kong as FIT Hon Teng Limited) and does not constitute and should not be considered as any form of financial or investment opinion or recommendation by the Company and its subsidiaries (together with the Company, the "Group") or any of its affiliates or any of their directors, officers, employees, advisors, agents or representatives. The information in this presentation may not be used for any other purpose.
- The information in this presentation is subject to change without notice. Its accuracy is not guaranteed, and it may not contain all material information concerning the Group. Neither the Group nor any of its affiliates, advisors or representatives makes any representation regarding, or assumes any responsibility or liability whatsoever (in negligence or otherwise) for, the accuracy or completeness of, or any errors or omissions in, any information contained in this presentation nor for any loss howsoever arising from the use of any information in this presentation.
- The information contained in this presentation has not been independently verified. No representation or warranty, expressed or implied, is made as to, and no reliance should be placed on, the fairness, accuracy, truthfulness, completeness or correctness of, the information or opinions contained in this presentation. Neither the Company nor any of its holding companies, subsidiaries, associated undertakings, controlling persons or affiliates, nor any of their respective directors, officers, partners, employees, agents, advisers or representatives shall have any liability whatsoever (in negligence or otherwise) for any loss howsoever arising, whether directly or indirectly, from any use, reliance or distribution of this presentation or its contents or otherwise arising in connection with this presentation. It is not the intention to provide, and you may not rely on this presentation as providing, a complete or comprehensive analysis of the Group's financial or trading position or prospects. The information and opinions contained in this presentation are provided as of May 11, 2022 and are subject to change without notice. Nothing contained in this presentation is, or shall be relied upon as, a promise or representation, whether as to the past or the future and no reliance, in whole or in part, should be placed on the fairness, accuracy, truthfulness, completeness or correctness of the information contained in this presentation, whether written or oral. Further, nothing in this presentation should be construed as constituting legal, business, tax or financial advice. Neither the Group nor any of its affiliates has independently verified, approved or endorsed the material in this presentation.
- This presentation has not been reviewed by any securities regulatory authority in any jurisdiction such as The Stock Exchange of Hong Kong Limited ("SEHK"), Securities and Futures Commission of Hong Kong or the U.S. Securities and Exchange Commission, and no such authority has determined if this presentation is truthful or complete. This presentation is for information purposes only and does not constitute or form part of an offer, solicitation or invitation of any offer, to buy or subscribe for any securities, nor should it or any part of it form the basis of,

- or be relied on in connection with, any contract or commitment whatsoever. Any decision to invest in any securities issued by the Company or its affiliates should be made solely on the basis of the Company's public disclosure as made available from time to time on the website of the SEHK after seeking appropriate professional advice, and you should not rely on any information other than that contained in the aforesaid public disclosure.
- This presentation does not purport to contain all of the information that may be required to evaluate the Group or otherwise important to you and you should conduct your own due diligence and independent analysis of the Group and the data contained or referred to in this presentation.
- This presentation may not be taken or transmitted into the United States, Canada or Japan and is not for distribution, directly or indirectly, in or into the United States, Canada or Japan.
- · This presentation is being made to you on the basis that you have confirmed your representation to us that you are not located or resident in the United States nor are or acting on behalf of a United States Person, as defined in Regulation S ("Regulation S") under the U.S. Securities Act.
- The securities of the Company have not been, and will not be, registered under the U.S. Securities Act, or the securities laws of any state of the United States or other jurisdiction and may not be offered or sold within the United States or to any United States Persons.
- The Group does not undertake any obligation to provide any additional information or to update or otherwise revise this presentation or any other information otherwise made available to you. This presentation does not create an obligation on the Group to consider any offer. The provision of the information contained in this presentation shall not be taken as any form of commitment on the Group or on you to proceed with any transaction.
- This presentation may contain forward-looking statements. Such forward-looking statements, such as descriptions relating to the development of the connector industry, are based on a number of assumptions. The validity of such assumptions are affected by a number of factors, both identified and unknown, and includes factors beyond the Group's control, and such factors may cause material deviations between the Group's actual performance to that expressed or implied in such forward-looking statement. You are cautioned not to place undue reliance on these forward-looking statements, as these statements are subject to risks both identified and unknown, involve inherent uncertainties and speak only as of the date on which they are made, and the actual results may differ materially from those set forth in any forwardlooking statements herein. Neither the Group nor any of its directors, supervisors, management, employees, agents, affiliates, advisors or representatives is responsible for updating the forwardlooking statements in accordance with events or circumstances that occur after the date of this presentation.

Agenda

1Q22 Financial Overview

New Financial Disclosure

1H22 Guidance

Strategy Update

News Update

Q&A Section



Revenue

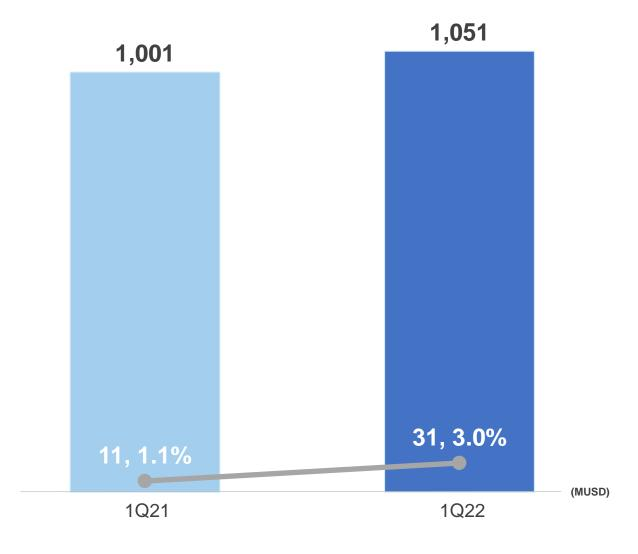
Net Profit/ Margin

REVENUE

+5.0%

NET INCOME

+182.0%





New Segmentation Introduction

COMPONENTS













New

3+3

Smart Phone

Computing

Audio

Micro Speaker

5G AloT

Networking

Mobility

EV Mobility

Final Products

Audio TWS **Others**

Original

Mobile

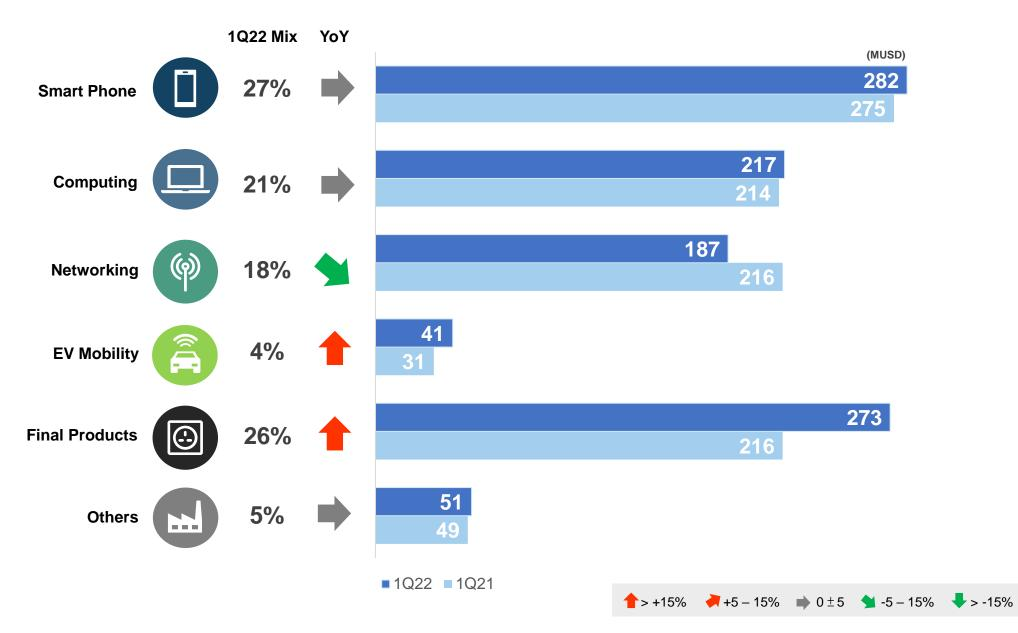
Computer & Consumer Electronics

Communications Infrastructure EV Mobility, Industry & Medical

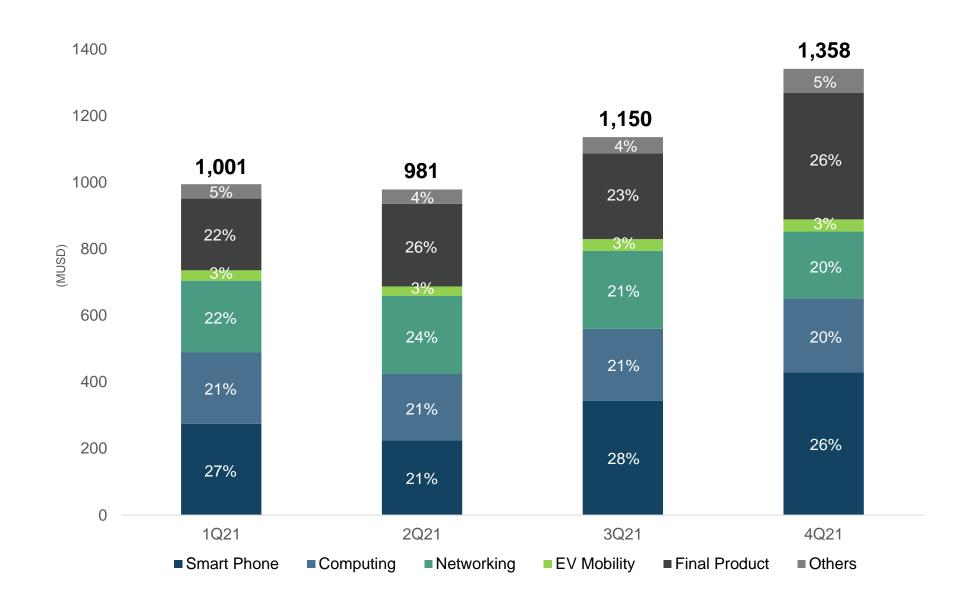
Smart Accessories

Industry & Medical

Segment Mix

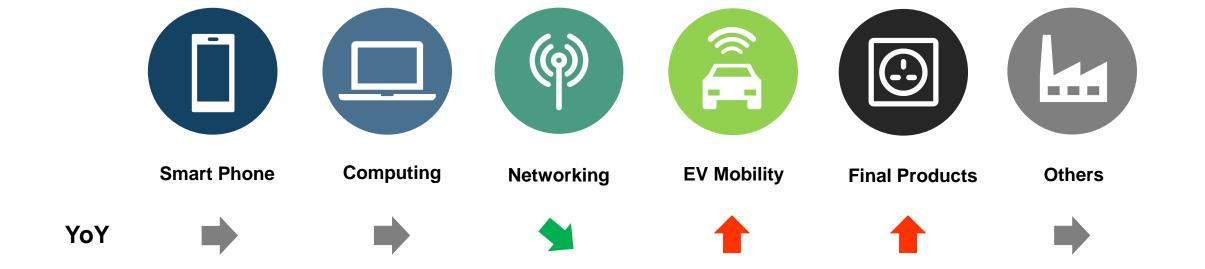


Historical Revenue Mix in New Segmentation





1H22 Guidance







EV Mobility

Growth in Tesla CPD E-Bike display launch



New Generation 5G AloT

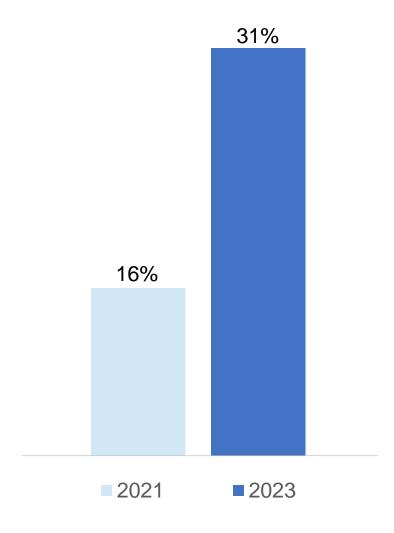
Next generation of CPU platform Preparation of Starlink cable launch



Audio

Initial shipment of micro speaker component Growth in final products

Revenue Mix Forecast Update





New Website Is Now Live

Optimized customer journey

Simplified search engine

Highlighted company strategy

Added ESG section





Lockdown Operation Updates

Suspension period: From 6 April 2022 to 11 May 2022.

Impacted Area: Kunshan, China.

Production Status: Current inventory level is sufficient to support Q2 demand of key products.

Current Status:

- 1. The stock level in overseas warehouse is still sufficient
- 2. Necessary production deployment has been made to the backup plant.
- 3. Anti-epidemic measures such as nucleic acid testing for all employees in the impacted park.

E-Bike & 800G Connector Product Launch

Taipei Cycle Expo on 8 March 2022





FIT Hon Teng launches e-bike displays, controllers

By Lisa Wang / Staff reporter



FIT Hon Teng Ltd (鴻騰精密), an electronic components manufacturing arm of a subsidiary of Hon Hai Precision Industry Co (鴻海精密), yesterday launched its first displays and advanced controllers for electric bikes.

Hong Kong-listed FIT said in a statement that the new products aim to grasp new business opportunities emerging from a major shift in travel behaviors from public to private transportation in the post-COVID-19 pandemic era.

Source: https://bit.ly/3vV2eHG

OFC in San Diego on 8 March 2022



FIT Introduces QSFP-DD800 Connector / DAC Solutions at OFC 2022

Teaming up with Broadcom / MultiLane to show 800G Interconnection solution

March 09, 2022 03:40 PM Eastern Standard Time

SAN DIEGO--(BUSINESS WIRE)--Foxconn Interconnect Technology (6088.HK) ("FIT"), a leading connective solution provider creating powerful connections for a better world, will jointly exhibit the QSFP-DD800 interconnection with Broadcom's low power Active Copper Cable (ACC) PHY (BCM87850) and MultiLane's ML4039EN BERT in the Optical Networking and Communication Conference & Exhibition ("OFC"), which will be held on March 8 to 10, 2022 in San Diego, USA.

Source: https://bwnews.pr/3hVj4Ow

Q&A section





belkin

wemo

PHUN

Foxconn Interconnect Technology Limited (Incorporated in the Cayman Islands and carrying on business in Hong Kong as FIT Hon Teng Limited)

鴻騰精密科技股份有限公司(於開曼群島成立‧並以鴻騰六零八八精密科技股份有限公司於香港經營業務)



Statement of Comprehensive Income

(M'USD)	1Q22	1Q21	YoY	
Revenue	1,051	1,001	5%	
Gross Profit	166	148	12%	
Gross Profit Margin	16%	15%	7%	
Operating Profit	34	12	187%	
Profit before Tax	39	16	144%	
Income Tax Expense	(8)	(5)	60%	
Profit for the Year	31	11	182%	
Profit Attributed to :				
Owners of the Company	31	12	162%	
Non-controlling Interests	0	(1)	-115%	
Basic EPS	0.43	0.17	153%	

Balance Sheet

(K'USD)	1Q22	1Q21	YoY
Cash and Cash equivalents	1,171,751	1,152,682	2%
Inventory	1,006,521	1,037,489	-3%
Receivables	748,576	702,802	7%
Other current assets	261,501	281,676	-7%
Non-current assets	1,945,420	1,754,398	11%
Total Assets	5,133,769	4,929,047	4%
Current Liabilities	2,046,878	2,586,221	-21%
Non-Current Liabilities	668,877	89,956	644%
Total Liabilities	2,715,755	2,676,177	1%
Equity	2,418,014	2,252,870	7%

Cash Conversion Cycle

Days	1Q22	1Q21
Average inventory turnover days	103	106
Average trade receivables turnover days	77	72
Average trade payables turnover days	75	70

THANK YOU!





belkin

wemo

PHYN